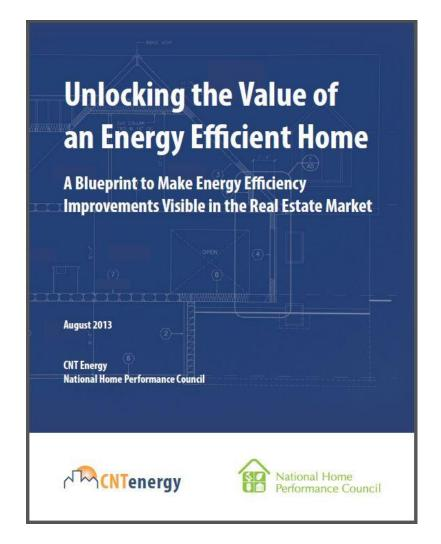
The High Performance Value Chain & Chicago's Residential Energy Disclosure Requirements

2014 National Symposium on Market Transformation
April 1, 2014





Seven Step Blueprint



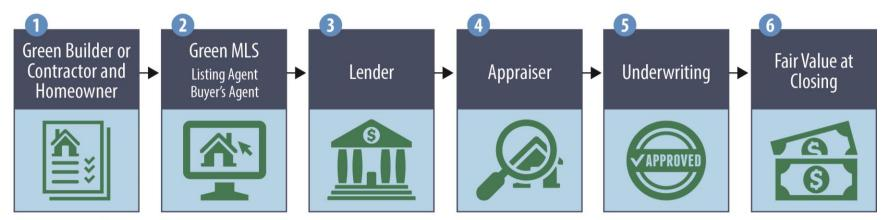
- 1. Document Improvements
- 2. Data for Appraisals
- Data for MLS
- 4. Training Opportunities
- 5. Report Inventories
- 6. Standardized IT Solutions
- Work with Financial Institutions

http://www.elevateenergy.org
/value-high-performancehomes/



The High Performance Value Chain

Value for Green Homes



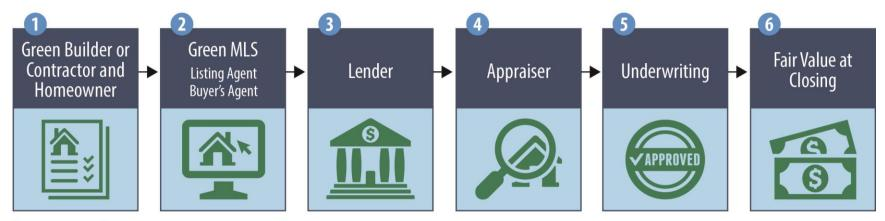
Documentation is key:

- ✓ Green building certificate
- ✓ Performance test results
- ✓ Local green disclosure form
- √ 12 month utility usage



Making Energy Efficiency Data Accessible

Value for Green Homes



Documentation is key:

- ✓ Green building certificate
- ✓ Performance test results
- ✓ Local green disclosure form
- ✓ 12 month utility usage



Chicago Energy Disclosure Ordinance

Agent submits applications to individual utilities

Utilities process request

Utilities send report via mail









1-2+ weeks to complete

Agent submits utility info when listing home on MLS

3rd party site develops disclosure report

Report is uploaded to home's listing







Completed Instantly

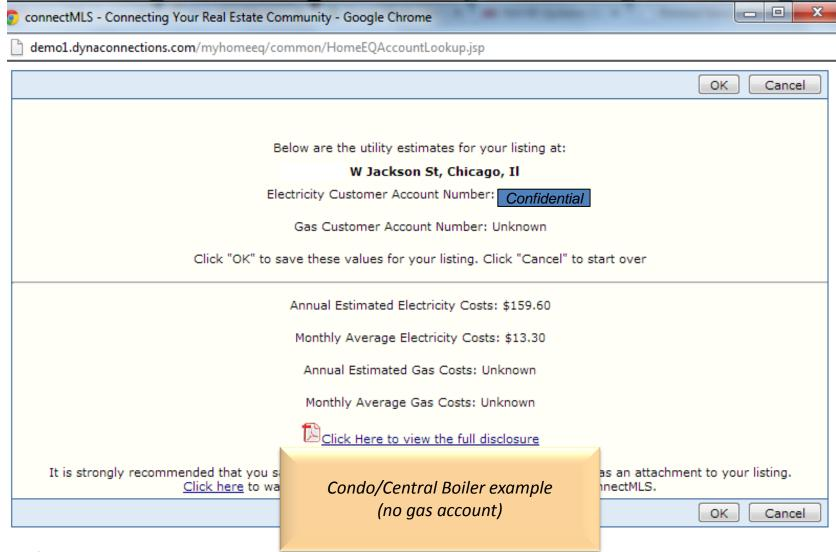


Energy Cost Look-up

*Annual Estimated Electricity Costs:	Required Cookup Estimate
*Monthly Estimated Electricity Costs:	Required
*Annual Estimated Gas Costs:	Required Lookup Estimate
*Monthly Estimated Gas Costs:	Required

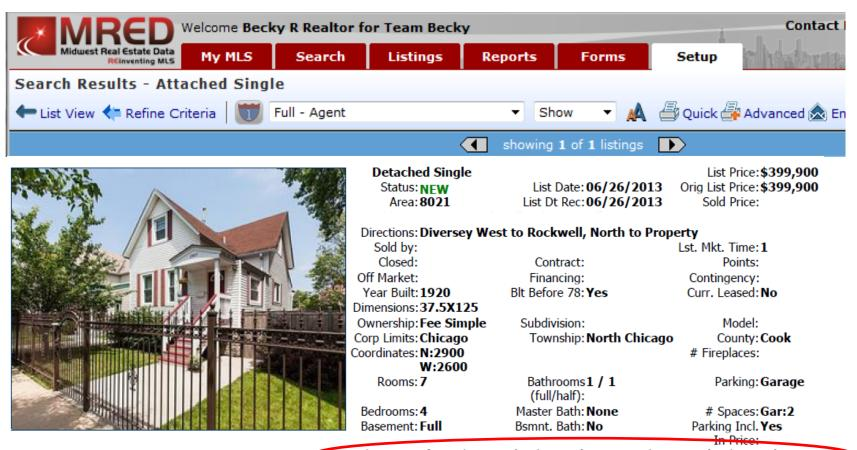


Energy Cost Disclosure





Energy Cost Disclosure



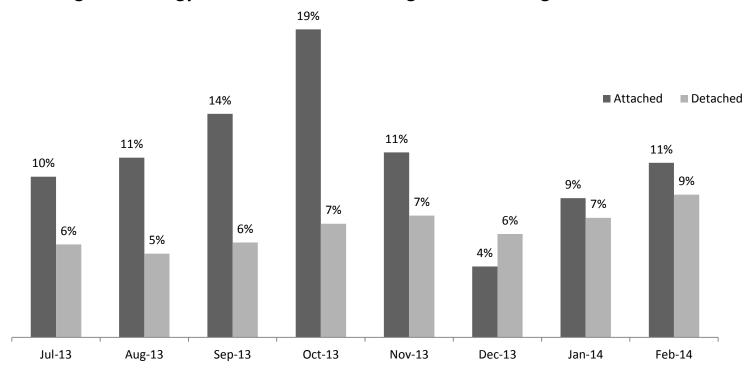
Utility Costs: Elec. - \$770.60/yr,\$64.22/mo; Gas - \$1198.00/yr,\$99.83/mo

Remarks: CHARMING 4 BED+DEN, 1.1 BATH SINGLE FAMILY HOME ON LOT &A HALF IN DESIRABLE LOGAN SQAURE/AVONDALE LOCATION. REMODELED APPROX 10 YEARS AGO W/ NEWER HVAC, ELECTRIC, PLUMBING, H20 HEATER &ROOF. DIAG HDWD FLRS; LARGE EAT IN KITCHN W/ SS APPLS; HIGH CEILINGS; FULL BASEMENT; HUGE FENCED YARD W/ BLUE STONE PATIO; SECURITY SYS OVERSIZED 2 CAR GARAGE. CLOSE TO 90/94 & ALL LOGAN SQAURE/BUCKTOWN SHOPPING & RESTAURANTS!



Energy Cost Disclosure Preliminary Data

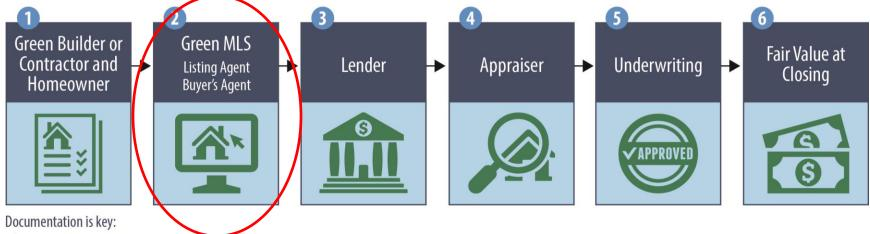
Listings with Energy Disclosures as a Percentage of Total Listings



• Early market time and SP:OLP metrics positive, but may say more about early adopters than market



Value for Green Homes



- ✓ Green building certificate
- ✓ Performance test results
- ✓ Local green disclosure form
- √ 12 month utility usage

Extensive Coverage of Green MLS Fields 75 out of Top 100 population markets



Source: 2010 MLS survey by NAR Green REsource Council.



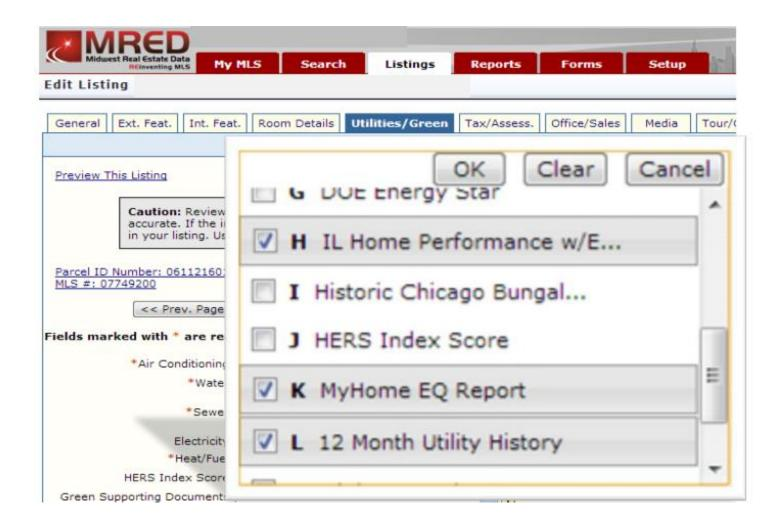


IL Home Performance with Energy Star



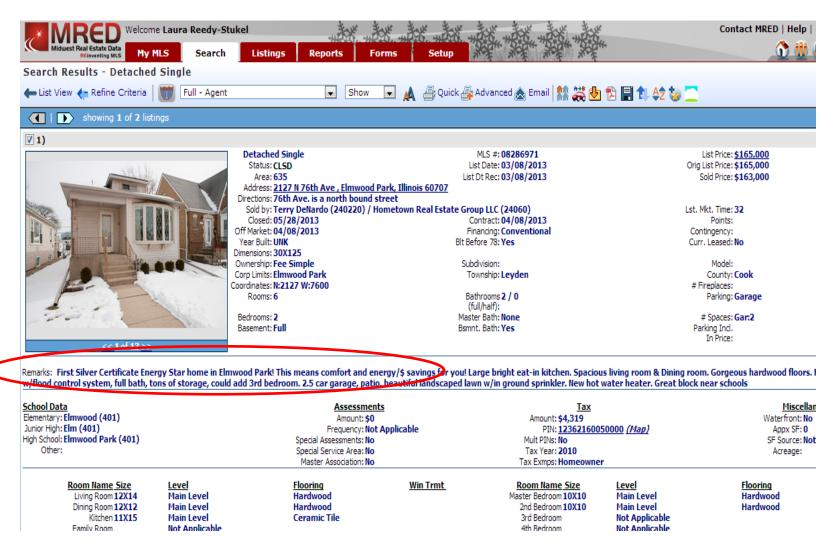


Incorporating IHP into Real Estate Transactions





Chicago's First IL Home Performance Success



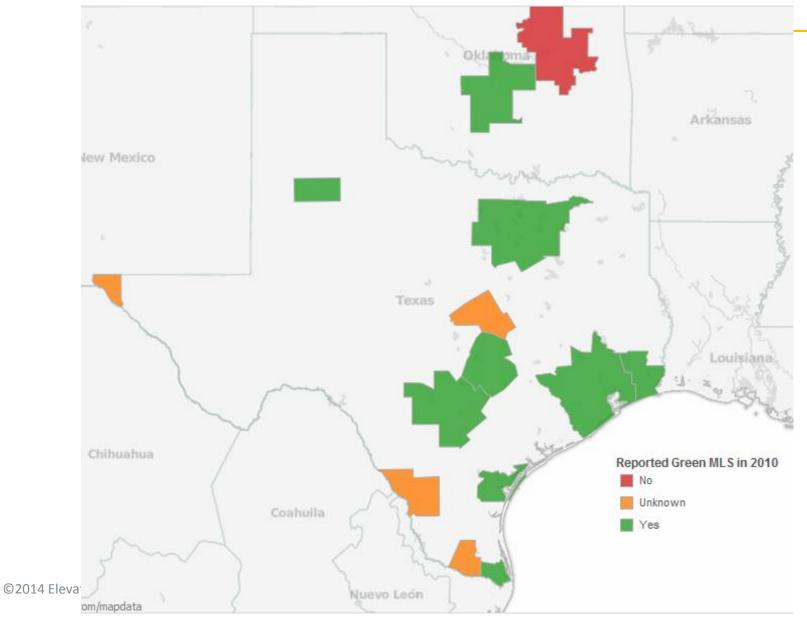


Chicago's First IL Home Performance Success

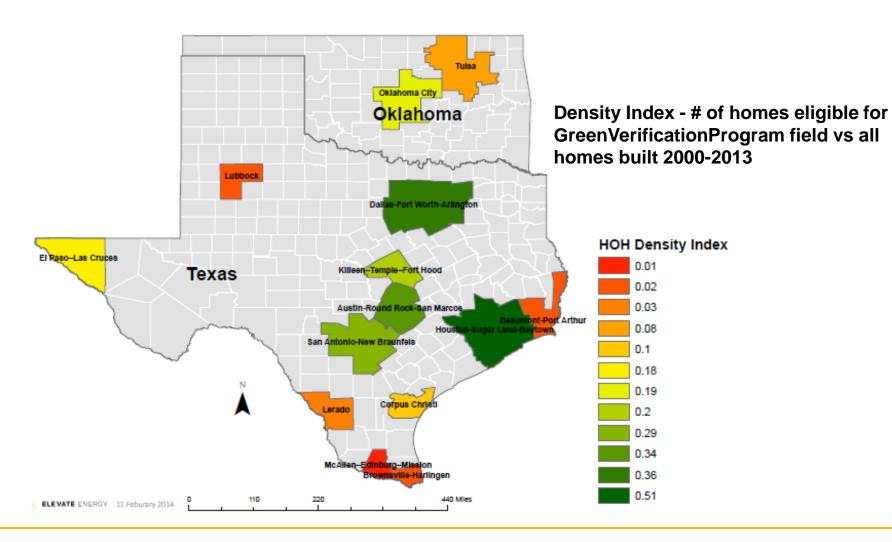
	IHP Home	Average of Competition
Final List Price	165,000	147,867
Closed Price	163,000	138,434
List Price compared to Closed Price	99%	94%
# of Listing Days	30	126
	Contract date - April 8, 2013	16 homes closed between Jan 1-June 30, 2013



Status of Green Fields - NAR 2010 Survey



TX/OK Spotlight –"Hot Spots" *Estimate* of SF-det 2000-2012





Patrick MacRoy@elevateenergy.org

http://www.elevateenergy.org/valuehigh-performance-homes/



- @elevate_energy
- Facebook/elevateenergy
- in LinkedIn